



SBLIFTS

Official Representative of Construction Lift Brands in Estonia.

At **SBLIFTS**, we strive to deliver exceptional services to our valued customers. Here's a breakdown of what we pride ourselves on:

1. Personal Service:

We believe in understanding and catering to your specific needs. When you choose SBLIFTS, we assign a dedicated professional who will work closely with you to comprehend your requirements and provide the necessary assistance. This personalized approach ensures that you receive tailored solutions and a high level of customer satisfaction.

2. Fast Delivery:

Efficient and timely delivery is a priority at SBLIFTS. All orders are processed promptly at our main warehouse, ensuring quick turnaround times.

3. Quality:

We prioritize quality in all aspects of our operations. Our employees are highly skilled and certified professionals who possess extensive product knowledge. They are committed to helping you find the right solutions and guiding you through the process. You can rely on their expertise and dedication to ensure that you receive the highest quality products and services.

At **SBLIFTS**, we attribute our success to our meticulous attention to detail and unwavering commitment to our customers. We remain steadfast in our mission to provide exceptional service, ensuring that we are always near our valued customers. It is through our precise and persistent work that we have established ourselves as the preferred choice in the industry.

LIFT BRANDS

With our unwavering commitment to excellence, we represent the following esteemed manufacturers in the region:



- **FARESIN Telehandlers:** SBLIFTS holds the prestigious position of being the official representative of FARESIN Telehandlers, providing unparalleled expertise and support for these exceptional lifting solutions within the market.
- **AXOLIFT:** As the officially designated representative of AXOLIFT in Estonia, SBLIFTS assumes the responsibility of offering comprehensive sales, maintenance, and service support for their cutting-edge products.
- **SINOBOOM:** SBLIFTS proudly serves as the official representative of SINOBOOM, an industry leader in advanced aerial work platforms. Our deep understanding of their innovative technologies enables us to provide topnotch sales and service solutions tailored to meet the diverse needs of our esteemed clientele.
- **Platform Basket:** With our extensive knowledge and expertise, SBLIFTS serves as the official representative of Platform Basket "Spider" lifts in Estonia. We offer unrivaled support, ensuring the highest levels of performance and efficiency for these exceptional products.

PROTECTING LIFTS

At SBLIFTS, we offer a range of protective covers specifically designed to provide the best protection for your lifts. Our protective covers are engineered to safeguard your lifts from various external factors, ensuring their longevity and optimal performance.

Here are the key features of our lift protective covers:

- Barrier against Dust and UV Rays:
- Moisture Resistance: Compatibility:

•

The protection cover can be accommodated for lifts up to 8 meters. By investing in our lift protective covers, you can extend the lifespan of your equipment, reduce maintenance requirements, and ensure that your lifts are well-protected.



LIFT SERVICE

At SBLIFTS, we provide comprehensive lift maintenance services to ensure optimal performance and customer satisfaction. Our qualified mechanics conduct scheduled maintenance, eliminate technical malfunctions, replace worn parts, and perform thorough battery testing.

We offer service at your location or in our workshop. Our certified mechanics are trained in JLG, Genie, Dino, and Haulotte, ensuring professional quality. We specialize in lift upgrades, painting preparation, floor renovation, wheel changes, and hydraulic system repairs.

SBLIFTS ensures efficient and reliable lift maintenance services.



www.sblifts.ee



+372 56 825 427



info@sblifts.ee





▶ OEM vs. AFM

In addition to providing OEM parts, we offer a wide selection of high-quality equivalent parts priced competitively.

How can you distinguish OEM parts from AFM parts?

- OEM parts are identified by the first two letters of the brand name. For example, GE denotes parts manufactured by Genie, and JL denotes parts made by JLG.
- ▶ AFM parts are labelled with letters representing the product category. For instance, BC is used to indicate Battery chargers.

At our company, we take great care to ensure that all AFM parts are perfectly compatible with the original parts, making them a **plug-and-play** alternative. This enables you to choose the right parts for your needs without having to worry about compatibility issues.

Brands

At Vertimac, we take pride in offering a wide range of brands to meet our customers' diverse needs. Our selection includes some of the industry's most reliable and respected names, such as:

- Haulotte
- Genie
- ▶ JLG
- Skyjack
- Upright

- Sinoboom
- Hinowa
- Niftylift
- Snorkel



In addition to the above brands, we also offer parts for other reputable names in the industry, including Deutz, Deutsch, Hatz, Perkins, Donaldson, Telemecanique, Schneider, Kubota, Honeywell, Parker and more.

To make the process of finding and ordering parts as easy as possible, we provide **access to parts manuals for all the brands** we offer through our webshop. This comprehensive resource allows you to easily identify and select the parts you need for your equipment, ensuring maximum efficiency and productivity.

▶ Table of contents

Batteries, chargers

Battery cyclic, starter, traction	 8
Rattery charger 24V 48V	 d







Battery cyclic, starter, traction8	Battery indicator 11
Battery charger 24V, 48V	Battery (charger) accessories

Electrical components

•	Connector plug	14
	Contact block	
•	Contactor 12V, 24V, 48V	19
	Electronic control unit	22
	Electronic card control box, ground control	26
	Electric motor	31
	Emergency stop	32

mp's s a		
	8	

Fuse	34
Limit switch	36
Foot switch	43
Relay 12V, 24V	44
Sensor angle, oil pressure, overload, tilt	46
Indicator light	55
Switch toggle, key, rotary, rocker	56

Engine parts

Alternator	6
Starter	
Fuel pump	6
Solenoid shut-off, throttle	



Solenoid, coil	72
Timing belt	
Flange, exhaust, generator	

Filters

Air filter	7
Fuel filter	7
Hydraulic filter	7



1	Oil filter																						7	7
ı	Filter kit	Ĺ												_	_				_				7	7

Hydraulic parts

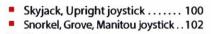
Hydraulic pump	78
Rotator	81

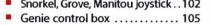


Valve																				٠.	8	2
Solen	oi	H	c	ni	1																8	3

Joysticks, control boxes

•	Genie joystick
•	JLG joystick
	Haulotte joystick







Haulotte, Skyjack control box 106 Control box accessories 107

Mechanical parts

	Emergency lowering cable	10
•	Gas spring	10
•	Hinge	11



Safety, maintenance

•	Alarm	115
	Analyzer	
•	Anti-slip tape	117
•	Document holder	118



Structural components





Transmissions

	Drive motor, hydraulic	1
	Drive motor, electric	
-	Deina santas ala stais salala	1



Brake, hydraulic	138
Brake, electric	

Wheels, tires





■ Wheel all-terrain, foamed



original



- » Battery
- » Battery charger
- » Battery indicator
- » Battery (charger) accessories


Symbols



cyclic battery



Battery





Battery charger



















Battery charger JL-1001128737

JLG

equivalent

Battery-charger 24VDC 110-220VAC 50/60Hz, 25A

BC-24V25A07

Used for 15MVL, 20MSP, ES-,


JL-1001213986



Battery-charger 24V 100-240VAC auto, 50/60Hz

Used for Toucan 8E, 10E, 20E, ...

JL-1001103105



BC-48V25A05 110-220VAC 50/60Hz, 25A

JL-1001103105 100-240VAC auto, 50/60Hz

Used for 4069LE, E300AJP, E450AJ, M450AJP, ...

JL-1001123046S




Battery-charger 48VDC

BC-48V25A45 110-220VAC, 50/60Hz JL-1001123046S 100-240VAC auto 50/60Hz

Used for E40AJPn, E450AJ, E45A, M45A, ...

JL-0400190



BC-48V25A25

110-220VAC 50/60Hz, 25A

JL-0400190 120-240VAC man, 50/60Hz

Used for 3369LE, 4069LE, E300AJP, M600JP, ...

SJ-223160

Skyjack

Sinoboom



Battery-charger 24VDC, 100-240VAC auto, 50/60Hz

Used for SJIII3219, SJ3220, SJ4632,

SJ-228479



Battery-charger 24VDC, 100-240VAC auto, 50/60Hz


Used for SJIII3219, SJ3220, SJ4632, .

SB-203100000025



Used for GTJZ-series

BR-302.24015



Battery indicator





Battery-indicator 48V


Used for Z30-20N, Z34-22N, Z45-25JDC.



12V

Used for Z34-22RT, Z60-34RT, S45, S65, .





Battery-indicator 12-72V

Used for E40AJP, E45A, E450AJ, E600JP

HA-2440101100



BI-1000106

Battery-indicator 12-72V

Used for H15SDX, H18SDX, HA16SPX, HA18SPX, ...

HA-2440904100



Battery-indicator

Used for HA-2440319260 (48V)

HA-2440904160



Battery-indicator

BI-1000160

Used for HA-2901009770 -BC-24V35A70 (24V)

HA-2440904140



Battery-indicator

Used for Optimum 8, Compact 10, STAR 10,

SJ-122093



Battery-indicator

Used for SJ3219, SJIII4626, SJIII4632, ...

▶ Battery (charger) accessories













▶ Battery (charger) accessories






















- » Connector plug
- » Contact block
- » Contactor
- » Electronic control unit
- » Electronic card
- » Electric motor
- » Emergency stop
- » Fuse
- » Limit switch
- » Foot switch
- » Relay
- » Sensor
- » Indicator light
- » Switch

▶ Connector plug

DT-series		Vertimac ref. (A equivalent)	Deutsch ref.
2 pin male	6	CO-DT02M	DT06-2S
2 pin female	·	CO-DT02F	DT04-2P
3 pin male		CO-DT03M	DT06-3S
3 pin female	6 0	CO-DT03F	DT04-3P
4 pin male	6 •	CO-DT04M	DT06-4S
4 pin female	,0	CO-DT04F	DT04-4P
6 pin male	E	CO-DT06M	DT06-6S
6 pin female	· ·	CO-DT06F	DT04-6P
8 pin male	-	CO-DT08M	DT06-08S
8 pin female	-	CO-DT08F	DT04-08P
12 pin male	-	CO-DT12M	DT06-12S
12 pin female	-	CO-DT12F	DT04-12P







Connector plug

DTM-series	Vertimac ref. ▲ oquiru	Deutsch ref.
2 pin male	CO-DTM02M	DTM06-2S
2 pin female	CO-DTM02F	DTM04-2P
3 pin male	CO-DTM03M	DTM06-3S
3 pin female	CO-DTM03F	DTM04-3P
4 pin male	CO-DTM04M	DTM06-4S
4 pin female	CO-DTM04F	DTM04-4P
6 pin male	CO-DTM06M	DTM06-6S
6 pin female	CO-DTM06F	DTM04-6P
8 pin male	CO-DTM08M	DTM06-8S
8 pin female	CO-DTM08F	DTM04-8P
12 pin male	CO-DTM12M	DTM06-12S
12 pin female	CO-DTM12F	DTM04-12P

	CO-DTMMP
Multi	oquivalent
Conr	ector plug, terminal pin DTM-series, male



DTP-series		Vertimac ref. ▲ oquivalent	Deutsch ref.
2 pin male		CO-DTP02M	DTP06-2S
2 pin female	*	CO-DTP02F	DTP04-2P
4 pin male		CO-DTP04M	DTP06-4S
4 pin female		CO-DTP04F	DTP04-4P







▶ Connector plug



JLG
























▶ Connector plug

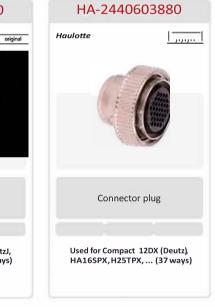








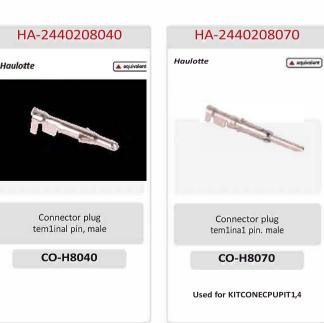
















▶ Contact block
















▶ Contactor





















































Skyjack

▶ Electronic control unit





















▶ Electronic control unit

















original

▶ Electronic control unit



JLG

Skyjack

Upright





Used for E2-, E3-series

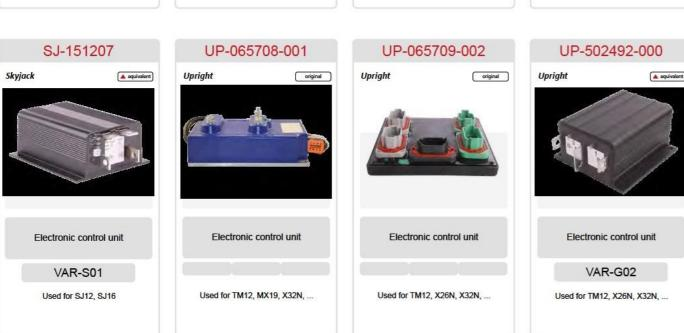












▶ Electronic control unit
















original

▶ Electronic card, control box






















▶ Electronic card, control box

















▶ Electronic card, control box



Haulotte

JLG

Electronic card, control box

PCB-H316670

Used for Compact 12DX, H15SX(L), H18SX(L), ..



Electronic card, control box

PCB-H316680

Used for Compact 10, Compact 12DX




Electronic card, control box

PCB-H316840

Used for H12SX(L), H15SX(L), H18SX(L)















▶ Electronic card, ground control





















JLG

Skyjack

Upright

JLG

JLG

▶ Electronic card, ground control









▶ Electronic card, overload



JL-1600310

Electronic card, overload

Used for E400AJPn, M400A, E450AJ,

original

JLG



JL-1600387

Electronic card, overload

Used for all JLG scissors and booms

original



SJ-241650

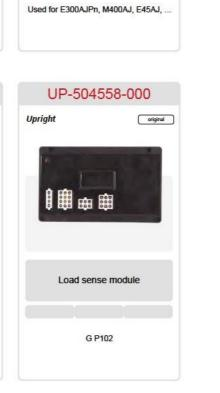
Load sense module

Used for all scissors, type SJ-, SJIII-,

original

Skyjack






▶ Electric motor













New!

24V









equivalent

▶ Emergency stop


















Emergency stop



















Fuse

Glass fuse mini (20mm) sold /10pcs	Amp.	
GF-MI1	1 A	= =
GF-MI2	2 A	-
GF-MI3	3 A	-
GF-MI4	4 A	= =
GF-MI5	5 A	-
GF-MI7.5	7,5 A	-
GF-MI10	10 A	-
GF-MI15	15 A	-
GF-MI20	20 A	175 600
GF-MI25	25 A	500 800
GF-MI30	30 A	-

Glass fuse maxi (32mm) sold /10pcs	Amp.	
GF-MA1	1 A	=_=
GF-MA2	2 A	THE THE
GF-MA3	3 A	= =
GF-MA4	4 A	EE
GF-MA5	5 A	
GF-MA7.5	7,5 A	===
GF-MA10	10 A	
GF-MA15	15 A	
GF-MA20	20 A	
GF-MA25	25 A	=
GF-MA30	30 A	

Automotive fuse mini (10mm) sold /10pcs	Amp.	
AF-MI2	2 A	*
AF-MI3	3 A	*
AF-MI4	4 A	*
AF-MI5	5 A	>>
AF-MI7.5	7,5 A	-
AF-MI10	10 A	
AF-MI15	15 A	*
AF-MI20	20 A	~
AF-MI25	25 A	-
AF-MI30	30 A	
AF-MI35	35 A	-





Fuse

Automotive fuse midi (20mm) sold /10pcs	Amp.	
AF-1	1 A	-
AF-2	2 A	
AF-3	3 A	1
AF-4	4 A	-
AF-5	5 A	-
AF-7.5	7,5 A	
AF-10	10 A	1
AF-15	15 A	-
AF-20	20 A	*
AF-25	25 A	-
AF-30	30 A	1
AF-35	35 A	-
AF-40	40 A	***

Automotive fuse maxi (30mm) sold /10pcs	Amp.	
AF-MA20	20 A	-
AF-MA30	30 A	1
AF-MA40	40 A	0
AF-MA50	50 A	1
AF-MA60	60 A	
AF-MA70	70 A	
AF-MA80	80 A	
AF-MA100	100 A	
AF-MA120	120 A	1

Power fuse sold /5pcs	Amp.	
PF-35	35 A	
PF-40	40 A	
PF-50	50 A	5 • U
PF-60	60 A	
PF-70	70 A	J-U
PF-80	80 A	
PF-100	100 A	
PF-125	125 A	
PF-150	150 A	Den
PF-175	175 A	- U
PF-200	200 A	5 - U
PF-225	225 A	
PF-250	250 A	
PF-275	275 A	
PF-300	300 A	
PF-325	325 A	
PF-350	350 A	
PF-375	375 A	لاهاد
PF-400	400 A	5 - V
PF-450	450 A	3 - U
PF-500	500 A	

▶ Limit switch



Genie























▶ Limit switch





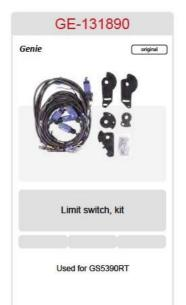


















▶ Limit switch
























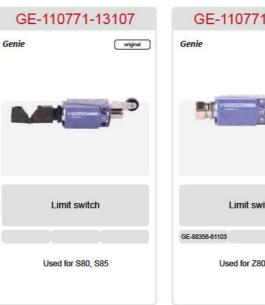


Limit switch






















Haulotte

JLG

Limit switch


























▶ Limit switch



























▶ Limit switch


























Foot switch























Relay, 12V











Haulotte








Relay, 12V













Relay, 24V









original

Angle sensor











Haulotte

JLG

Skyjack

Snorkel

















Oil pressure sensor



















Haulotte

JLG

Overload sensor







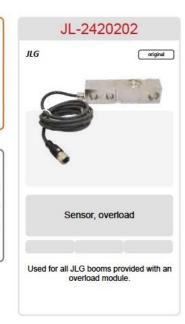


















Proximity sensor







Speed sensor



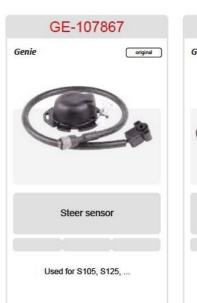


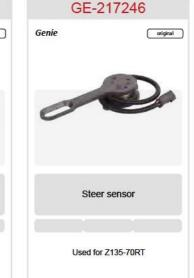


Steer sensor











▶ Tilt sensor





















Tilt sensor





















original

▶ Tilt sensor

Haulotte



















▶ Tilt sensor






















▶ Tilt sensor























▶ Indicator light
















▶ Toggle switch











▶ Toggle switch















Genie

▶ Toggle switch















► Toggle switch







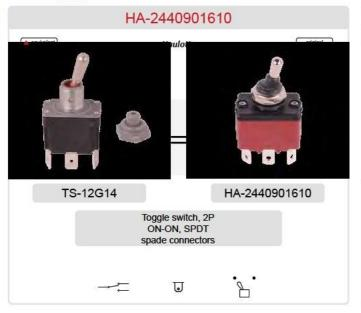









▶ Toggle switch

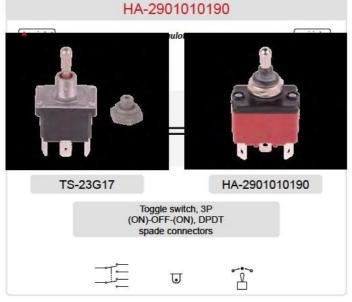













Key switch





















Key switch




ZB5AG3


KS-53PFKC

Switch, key, 3P maintained,

key removal from center











ZB5AG2

KS-52PFKL

key removal left

▲ equivalent



Haulotte





Key switch









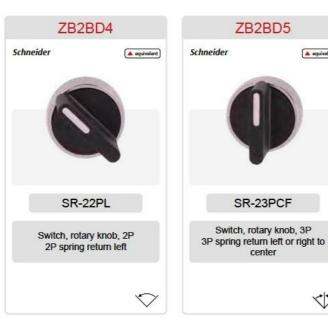




▶ Rotary switch















▲ equivalent


\$





Rotary switch





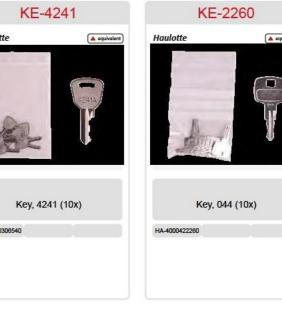


























- » Alternator
- » Starter
- » Fuel pump
- » Solenoid, shut-off
- » Solenoid, throttle
- » Solenoid, coil
- » Timing belt
- » Flange
- » Coupler » Exhaust
- » Generator
- » Oil cooler

> Alternator

Kubota

Deutz

Hatz


















Starter













Fuel pump





▶ Solenoid













Solenoid















▶ Solenoid

JLG















Solenoid



















▶ Solenoid







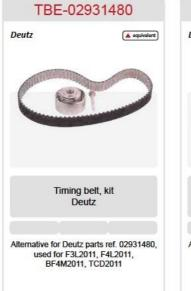



> Solenoid, coil





▶ Timing belt

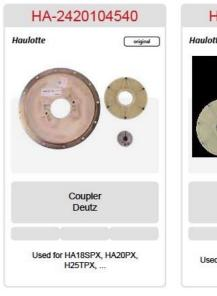




▶ Flange, coupler









Exhaust





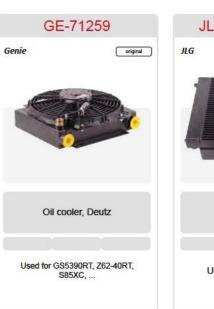




▶ Generator, oil cooler









Haulotte

Genie

Haulotte



» Air filter

- » Fuel filter
- » Hydraulic filter
- » Oil filter
- » Filter kit

Ø out:	Outer diameter	
Ø in ·	Inner diameter	

GØ out: Gasket outer diameter Gasket inner diameter

▶ Air filter







JL-7012664

FA-2056258

Air filter

Øout

Øin

235 mm

137 mm

66 mm

JLG







▶ Fuel filter





















J

► Hydraulic filter













▲ equivalent











Oil filter


























- » Hydraulic pump
- » Rotator
- » Valve
- » Solenoid, coil

▶ Hydraulic pump



Genie



Z51-30JRT, ..

GE-53961













Hydraulic pump





















► Hydraulic pump



















Skyjack

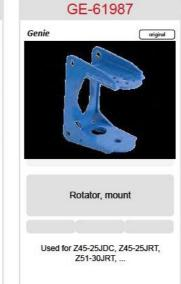






Rotator





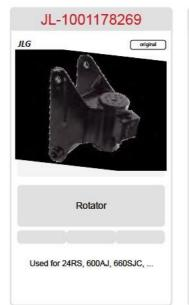
















▶ Valve



























Valve










▶ Solenoid, coil



















Symbols

1 axis, rocker

1 axis, rocker

2 axis, rocker

1 axis, ball handle

2 axis, ball handle lift, swing

Joystick


















































































































JL-1600247

JBJL-1A01

Drive, steer

1 axis, ball handle

Used for 100HX, 110HX






























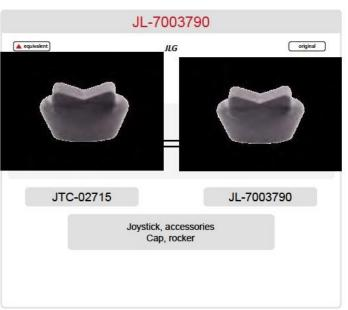




















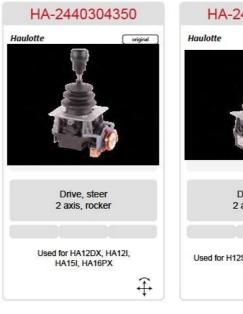


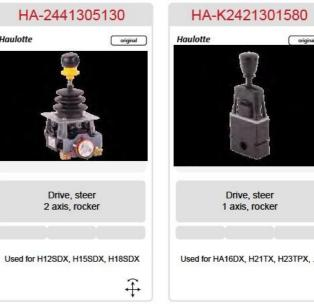
























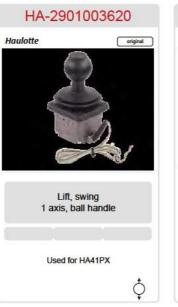




















































































SN-0360811

JRSN-1A01

Drive, steer

1 axis, rocker

Used for SL20, S2545

000



SN-0361219

JRSN-1A02

Drive, steer

1 axis, rocker

Used for S2646, S3246

0 10



SN-3020162

JRSN-1A03

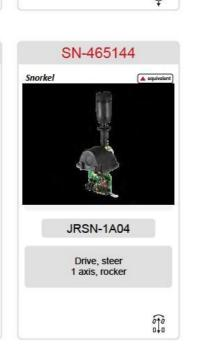
Drive, steer

1 axis, rocker

Used for ATB33, ATB38

oto





































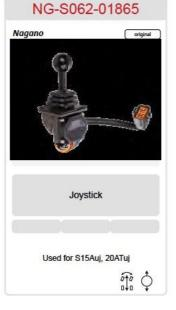














Control box




















▶ Control box



Haulotte

Control box DC

CBH-K118B160680

Used for Optimum 6, Compact 8, Compact 10N, ... Until 12-2003, no overload



CBH-K118B169960

Used for Optimum 6, Compact 8, Compact 10N, .. Until CE155090 #



HA-4000820260



Control box DC 8P from 2011

CBH-4000820260

Used for Optimum 6, Compact 8, Compact 10N, ...







Control box

CBH-4000306220

Used for Optimum 6, Compact 8, Compact 10N, ... From CE155091



HA-4000311410

Compact 10N, ...



Control box

CBH-4000311410



HA-4000596360



Control box AC

Used for STAR8 AC



SJ-156879

Skyjack





SJ-163167





SJ-166122

Optimum 8 AC



CBS-166122

Used for SJ6826RT, SJ6832RT



SJ-209169



#

► Control box, accessories



Cable control box

CBC-62162

Used for GS2668DC, GS3268DC, GS3384RT, GS4390RT, GS5390RT



GE-96019

Cable control box

CBC-96019

Used for GS1930, GS2032, GS2046, GS2632, GS3246, ...



Cable control box

CBC-96020

Used for GS1930, GS2032, GS2046, GS2632, GS3246,



CBC-137611

Used for GS2669BE, GS3369DC, GS4069DC, ...

GE-T114397

GE-144065



Cable control box

CBC-144065

Used for GS1932, GS2632, GS3246, GS3384RT, GS5390RT, ...

GE-235464



Cable control box

CBC-235464

Used for GS1932, GS2646, GS4047, GS3369DC, GS4069DC, .

GE-105990



Cable control box

CBG-105990

Used for control box GEN5



Cable control box

CBG-T114397

Used for control box GEN6

JL-1001096705S



Cable control box

CBC-1001096705

Used for 1930ES

JL-1001096706



Cable control box

CBC-1001096706

Used for 2030ES 2630ES

JLG ▲ equivalent

JL-1001096707

Cable control box

CBC-1001096707

Used for 2646ES 3246ES



Used for ES-series









Control box


Control box CBS-209169 Used for SJ12, SJ16



- » Emergency lowering cable
- » Gas spring
- » Hinge
- » Latch
- » Pin wire lock

▶ Emergency lowering cable









Emergency lowering cable

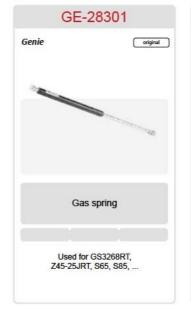








Gas spring





















JLG
















Hinge











Latch







Latch











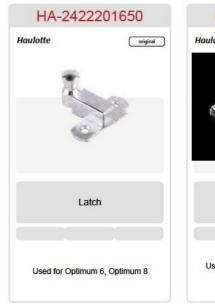







Latch























JLG

▶ Pin wire lock























- » Analyzer
- » Anti-slip tape
- » Document holder
- » Hour meter » Strobe light
- » Decal

▶ Alarm

















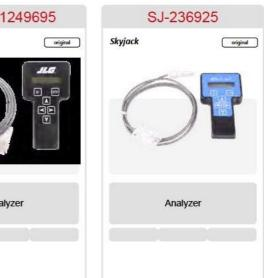






Analyzer





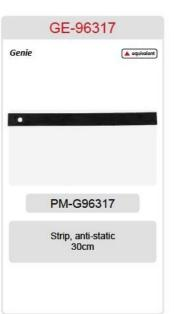


▶ Anti-slip tape













Genie

original

Document holder







▶ Hour meter









Strobe light

















Decal























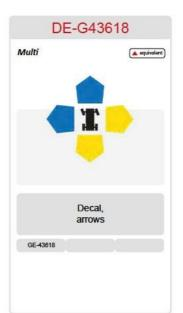








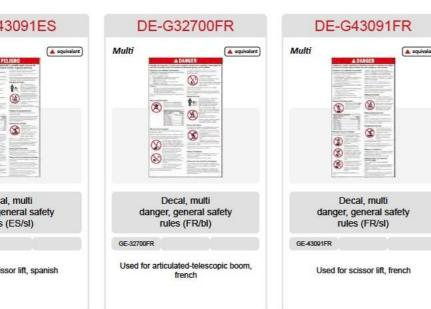












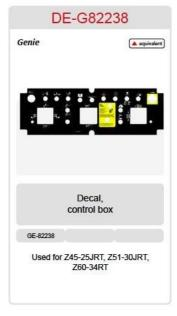




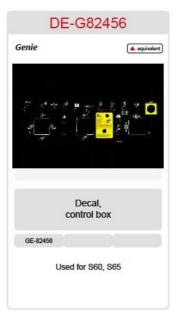


























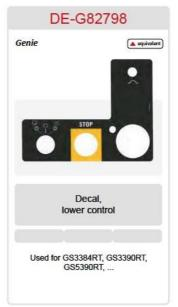
























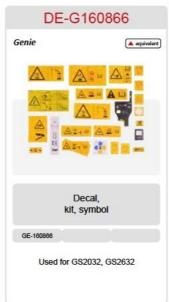




▲ equivalent



















Haulotte



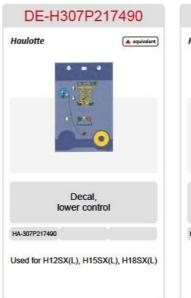


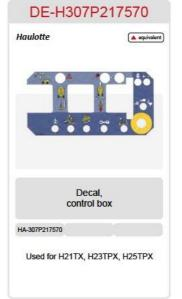






















Decal













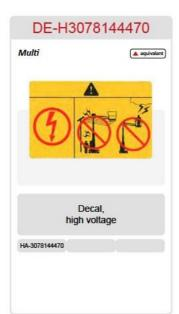




















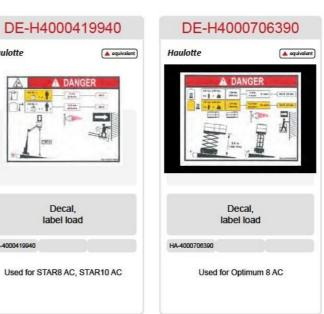

















aquivalent

Decal

JLG


























Decal



DE-J1704422

Decal,

function-speed, control

box

Used for E300AJ, M45A, E600, ...


aquivalent

JLG

JL-1704485

JLG

JL-1704422



DE-J1704485

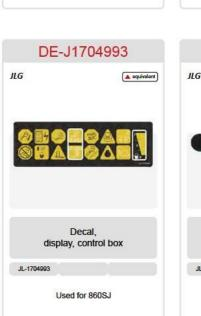
Decal.

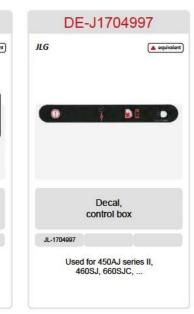
display, control box

Used for 460S.I

a equivalent












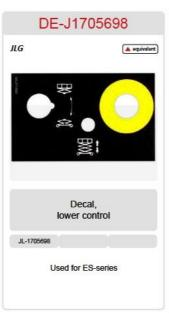




Decal











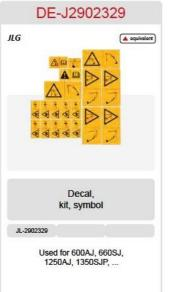













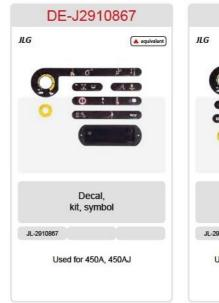


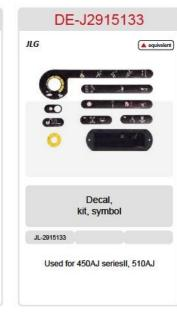


Decal











Decal,

display, control box

JL-1001107926

JLG




















» Cover » Platform

Cover









Cover



























original

▶ Cover

Haulotte







Used for HA12IP, HA15IP, HA12PX



Platform
















▶ Platform


























- » Drive motor, hydraulic
- » Drive motor, electric
- » Drive motor, electric cable
- » Brake, hydraulic
- » Brake, electric

▶ Drive motor, hydraulic

















Drive motor, hydraulic














Drive motor, electric







original



Genie


Drive motor, electric cable






▶ Brake, hydraulic










▶ Brake, electric











- » Wheel non-marking
- » Tire all-terrain
- » Tire non-marking
- » Wheel all-terrain, foamed

Symbols





Non-marking







Wheel









F 16


Wheel

Non-marking




















Wheel







JLG



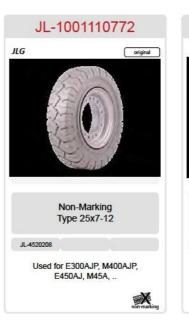
Non-marking

















JLG

RH & LH

Used for E600J, M600JP, .







X







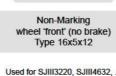









Wheel





















All-terrain

TI-10165A TI-12165A

O.










All terrain tire

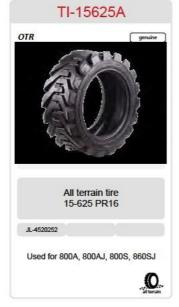
10-16.5 PR10

Used for Genie Z34-22RT;


Haulotte H18SX(L); Skyjack SJ9250RT,












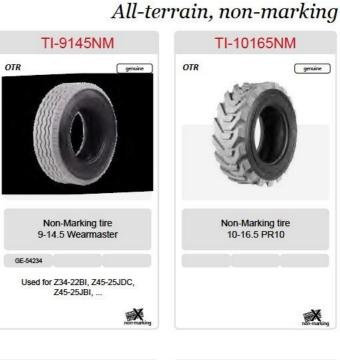




▶ Tire

















Wheel

All-terrain, foamed







All-terrain, foamed

Wheel

All-terrain, foamed













Wheel















All-terrain, foamed













Wheel



HA-128P307861 HA-128P307871

Terrain, rim+foam

Used for Compact 10DX, Compact 12DX

RH & LH

all terrain



All-terrain, foamed











Wheel

All-terrain, foamed













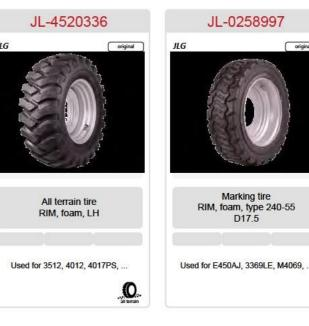
Wheel





All-terrain, foamed









Notes Notes

