

TOGETHER WE CREATE A PLACE WHERE YOU CAN RE-ENERGIZE

ART OF MERGING

APZ15 MarbleShower drain without edge with grid for embedding tiles





THE CHARM OF DISCREET FUNCTIONALITY

Beauty is often something you just will not see at the first sight. But only when you discover that it works perfectly.

This also applies to our range of shower drains APZ15. While enjoying the beauty of your tiles, the shower water outflows reliably. Our shower drains are the hidden detail that can emphasize the individuality and complete the home interior exactly to your liking.

BOTH SHOWER
DRAIN AND GRID
WITHOUT EDGE



CONTENT.

12-25

Linear shower drains Alca

Brings revolutionary solutions both in cleaning and in water flow volume.




8-11

Grids for linear shower drains ALCA

They are made of top quality materials, that accentuate the innovative modern design.







22-25

Shower drain Fit & Go

Thanks to two-sided grid DOUBLE you have a choice of grid design after the shower drain installation.

Shower drain, grid and odour trap, all in one package.





26-29

Plastic linear shower drains ALCAPLAST

They are easy to clean and made of materials that resist low temperatures and chemicals.





WE ARE INSPIRED
BY YOUR DREAMS,
NOW IT'S TIME
TO FULFILL THEM





Lets make it simple

We have prepared a QR code for each product for your convenience. To read the QR codes just download the application to your smart phone or tablet. Then scan the code to quickly reach the desired section of our website. Here you will find detailed descriptions and parameters of the selected product. No more trouble with searching for information. A smart way to get your information quickly and easily.

Advantages	
of shower drains ALCA	6-
Grids ALCA	8–1
Linear shower drains ALCA	12-29
Shower drains APZ1, APZ4,	
APZ1BLACK, APZ6, APZ16	12-1
Shower drain APZ15	18-19
Waste system APZ5	20-2
Shower drains APZ13, APZ23	22-2
Plastic linear shower drains	26-29
Plastic linear shower drains	
with stainless steel edge	28-29
Stainless steel floor drains	30-3
Specifications of linear shower drains ALCA	32-3
Shower drains ALCA overview	34-4
Stainless steel shower drains for perforated grids	34
Stainless steel shower drains for full grids	3
Stainless steel shower drains APZ13, APZ23	36-3
Plastic linear shower drains	
Waste system APZ5 and Antivandal system	40
Floor drains overview	
Company Alcaplast4	
P/ / 11-20 P-100-11111111111111111111111111111111	







CERTAINTY FOR YOUR CONVENIENCE.

ADVANTAGES OF SHOWER DRAINS ALCA

HIGH FLOW RATE OF WATER (to 68 l/min)

COMPLETELY CLEANABLE TRAP LOW BUILD HEIGHT (55 mm)

We are the market leader in shower drains in Europe. Best performance and products for every installation. Be confident when you choose shower drain ALCA.



GRIDS FOR LINEAR DRAINS



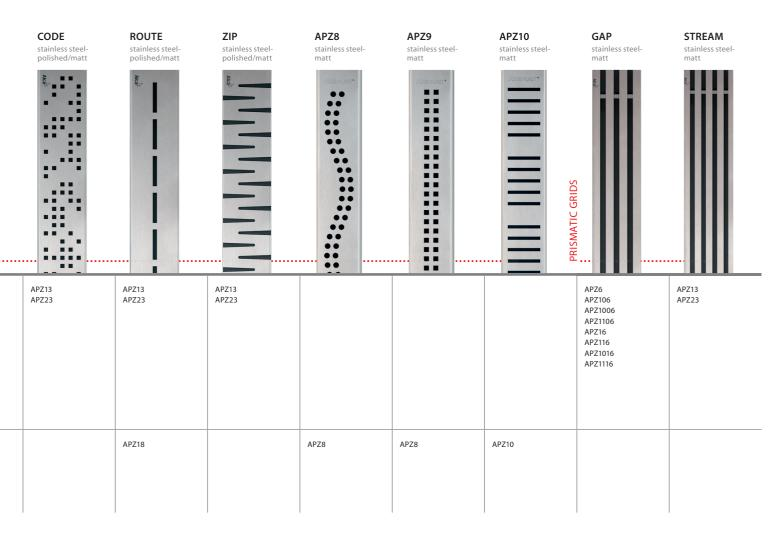



APZ6 Professional + grid POSH

Stainless steel shower drain with full grid

Grids for linear shower drains ALCA

Gri	ds for linear	shower drai	ns ALCA					
	LINE stainless steel- polished/matt	PURE stainless steel- polished/matt	PURE BLACK black-matt	BUBLE stainless steel- polished/matt	HOPE stainless steel- polished/matt	DREAM stainless steel- polished/matt	CUBE stainless steel- polished/matt	SMILE stainless steel- polished/matt
PERFORATED GRIDS	Accept	ACC.		ACC.				
STAINLESS STEEL	APZ1 APZ101 APZ1001 APZ1101 APZ4 APZ104 APZ1004 APZ1104 APZ2001	APZ1 APZ101 APZ1001 APZ1101 APZ4 APZ104 APZ1004 APZ1104 APZ1004 APZ1004	APZ1BLACK APZ101BLACK	APZ1 APZ101 APZ1001 APZ1101 APZ4 APZ104 APZ104 APZ1004 APZ1104 APZ2001 APZ11 APZ111 APZ111 APZ1111	APZ1 APZ101 APZ1001 APZ1101 APZ4 APZ104 APZ1004 APZ1104 APZ1004 APZ1004	APZ1 APZ101 APZ1001 APZ1101 APZ4 APZ104 APZ1004 APZ1104 APZ1004 APZ1004	APZ1 APZ101 APZ1001 APZ1101 APZ4 APZ104 APZ1004 APZ1104 APZ1004 APZ1004	APZ13 APZ23
PLASTIC	APZ12 APZ2012 APZ22 APZ2022	APZ12 APZ2012 APZ22 APZ2022		APZ12 APZ2012 APZ22 APZ2022	APZ12 APZ2012 APZ22 APZ2022	APZ12 APZ2012 APZ22 APZ2022	APZ12 APZ2012 APZ22 APZ2022	
,	GL1200 glass-white	GL1202 glass-green	GL1204 glass-black	DESIGN stainless steel- polished/matt SPACE stainless steel-matt SOLID stainless steel-matt	POSH stainless steel- matt	DESIGN-ANTIC bronze-antic	FLOOR INSERT TILE for embedding tiles	APZ15 N
FULL GRIDS	Alcar	Alca	Alcar	Alcar	Alca	GRIDS FOR EMBEDDING TILES		
STAINLESS STEEL	APZ6 APZ106 APZ1006 APZ1106 APZ16 APZ116 APZ1116 APZ1116	APZ6 APZ106 APZ1006 APZ1106 APZ16 APZ116 APZ1016 APZ1116	APZ6 APZ106 APZ1006 APZ1106 APZ16 APZ116 APZ1016 APZ1116	DESIGN APZ6 APZ106 APZ1006 APZ1106 APZ1106 APZ116 APZ116 APZ1116 SPACE APZ13 APZ23	APZ6 APZ106 APZ1006 APZ1106 APZ16 APZ116 APZ1016 APZ1116	APZ6 APZ106 APZ1006 APZ1106 APZ16 APZ116 APZ1016 APZ1116	FLOOR APZ6 APZ106 APZ1006 APZ1106 APZ1106 APZ116 APZ116 APZ1116 INSERT APZ13 APZ23	APZ15 APZ115
PLASTIC]			SOLID APZ12 APZ2012 APZ22 APZ22 APZ2022			TILE APZ12 APZ2012 APZ22 APZ22 APZ2022	









ALMOST INFINITE PALETTE OF POSSIBILITIES



Wide range of grids

Whether you let the grid stand out or whether you are a lover of minimalism and want the grid to be optically linked to the floor tiles, it's up to you. We offer a wide selection of interesting grids in various designs and materials. Let yourself be inspired..



Perforated grids

Perforated ALCA grids are based on playful variations of geometric shapes. So you can easily choose the right one according to your taste. They are available in high gloss or brushed matt. The standard version is made of stainless steel with the option of even higher grades for agressive environments such as swimming pools.

Full grids

The base of the grid consists of a U-profile made of stainless steel. On this U-Profile we can attach a solid plate of stainless steel, tempered glass, brass or artificial stone. With this wide range of surface options available, the full ALCA grid becomes a jewel of your bathroom.



Grids for embedding tiles

Stainless steel grids are finished with a rough surface, which is designed for easy gluing tiles or waterproof wood.

Grid without edge for embedding tiles

We introduce the new stainless steel grid without edge for embedding tiles APZ15. This grid then becomes part of the tiling and fully merges with the rest of the bathroom.



\downarrow

Prismatic grid

This solid stainless steel prismatic grid offers a novel alternative. The distinctive design stands out from the norm to become a true feature of your bathtroom.

Two-sided grid DOUBLE

The grid DOUBLE gives the choice – either full stainless steel grid in the design SPACE or by simply rotating the grid INSERT for embedding tiles. You can make the final decision even after installation of the shower drain without any construction modifications. Two-sided grid DOUBLE offers both grid versions in one.



Stainless steel shower drains

SHOWER DRAIN FOR PERFORATED GRID

FAVORITE SHOWER DRAIN





APZ1 + grid LINE Stainless steel shower


Stainless steel shower drain with perforated grid

Variants of stainless steel shower drains for perforated grids

APZ1
APZ101 Low
APZ1001
APZ1101 Low
APZ4 Flexible
APZ104 Flexible Low
APZ1004 Flexible
APZ1104 Flexible Low
APZ1004 Flexible Low


see p. 34





APZ1: 85 mm 60 l/min APZ101 Low: 55 mm 940 35 l/min





RELIABLE CHOICE MEETS ALL YOUR REQUIREMENTS



Shower drain APZ1 for perforated grids

Our designers have developed shower drains ALCA in various types, allowing a perfect fit into diverse bathroom styles. Delivering even more individuality to its owners. Stainless steel shower drain ALCA uses two drain outlet chambers with removable strainers. The lowest installation height for ALCA drains is from 55 mm to 85 mm. Height 55 mm is suitable for house renovations. Height 85 mm is ideal for new buildings.

Example of perforated grid





A variant to the wall APZ4 Flexible

Linear drains APZ4, APZ104 Low, APZ1004 and APZ1104 Low are designed to be installed directly to the wall of the shower enclosure. The vertical water-proofing flange can be adjusted to suit wall tiles 6–12 mm in thickness. This eliminates the need to compensate for any differences in tile thickness with adhesive. Unlike other shower drains, the Flexible drain is attached to the wall using a vertical flange. It is then covered with a waterproofing tape and wall tiles. This ensures a higher degree of water-proofing. Grading the floor towards the wall is also easier.







SHOWER DRAIN FOR PERFORATED GRID BLACK-MATT

PURE BLACK.



APZ1BLACK + grid PURE BLACK

Stainless steel shower drain in black-matt finish with perforated grid

Variants of stainless steel shower drains black-matt

APZ1BLACK APZ101BLACK Low

see p. 34



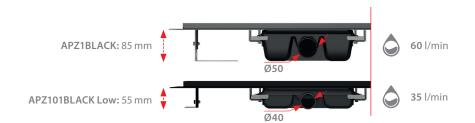


BLACK-MATT WILL HIGHLIGHT THE NEW LOOK OF YOUR BATHROOM



Shower drain APZ1BLACK in black-matt finish

Our linear shower drains APZ1 and APZ101 are now available in the modern black-matt finish, supplemented by PURE BLACK grid. We always think about details, that is why the odour trap is black too. It merges fully with the grid and the shower drain.



B L A STYLISH FOREVER .



Comprehensive black-matt program


Black-matt program includes a number of other products:

- flush plates (M278, M578, M678, M778)
- bath traps (A55BLACK, A507BLACK, A564BLACK)
- shower traps (A465BLACK-50, A49BLACK)
- wash-basin traps (A400BLACK, A4320BLACK, A392BLACK, A4000BLACK)
- angle valve (ARV001-BLACK, ARV003-BLACK)



www.alcaplast.com/en/ program-black-matt





SHOWER DRAIN FOR FULL GRID

ENDLESS POSSIBILITIES.



Variants of stainless steel shower drains for full grids

APZ6 Professional APZ106 Professional Low APZ1006 Professional APZ1106 Professional Low APZ16 Wall APZ116 Wall Low APZ1016 Wall APZ1116 Wall Low

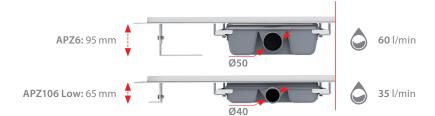
see p. 35

APZ6 Professional + grid GL1204 + APZ903M/1200

Stainless steel shower drain with full glass grid and stainless steel strip for sloped floor









CHOICE OF 8 GRIDS



Shower drain APZ6 for full grids

As an alternative to perforated grids we offer a range of grid designs made of glass, heavy duty stainless steel prismatic grid or the popular grid for embedding tiles. They are designed for shower drains APZ6 or APZ16 Wall with fixed vertical flange to the wall.

Full grid



Prismatic grid



Glass grid



Grid for embedding tiles





A variant to the wall APZ16 Wall


Linear shower drain APZ16 Wall combines the benefits of the linear drain APZ6 for full grids and vertical fixed flange to the wall. The vertical flange with a fixed distance of 15 mm from the shower drain body edge can suit wall tiles 6-12 mm in thickness.



Stainless steel strip for sloping floors

Available in versions: left, right, two-sided.














BOTH SHOWER DRAIN AND GRID WITHOUT EDGE



Shower drain without edge APZ15 and grid for embedding tiles

The new generation of stainless steel shower drains APZ15 is produced especially for design focused installations. The water is drained by two slots in the floor of the bathroom that hides the stainless steel shower drain. The overall finish is not interrupted by the edge of the grid.



Possibility of atypical lengths

Dimensions up to 2200 mm made in one piece.

A RIBLE TOUCH OF LUXURY.




Pure design lines

We think that the great inventions may not be pompous. All the sophisticated and complex technical solutions remain hidden and all that is visible is simple and beautiful. Grid for embedding tiles is brilliant in its simplicity. It naturally merges with its surroundings.









Variants of waste systems

APZ5-EDEN Spa APZ5-SHADE Spa APZ5-TWIN Spa

see p. 40





↓ APZ5-EDEN Spa

Cover stainless steel-polished



APZ5-SHADE Spa

60 l/min

APZ5: 100 mm

Cover stainless steel-matt



Ø50

APZ5-TWIN Spa

Cover for embedding tiles



EXCEPTIONAL SOLUTION THAT WILL LIGHT UP EVERY SPACE



Waste system for installation in walls

The system is particularly suitable for areas with greater frequency of use, such as swimming pools, spas and wellness centers. The cover panel can be chosen in a gloss or matt finish, or it can be embedded with tiles that blend perfectly with your shower. Water flows into the drain only between the edge of the floor tiles and the cover of the drain system.




Drain ALCA LIGHT with lighting

ALCA LIGHT is a LED illuminated waste system APZ5 Spa. It brings pleasant subdued lighting that enhances the function and design of your bathroom.





Available in colours: white, green, red, rainbow and blue



FIT AND GO APZ13-DOUBE9 Fit and Go + grid DOUBLE Stainless steel shower drain with two-sided grid













APZ23-DOUBLE9 Fit and Go Wall

ONE GRID OFFERING TWO POSSIBILITIES OF USE



Shower drain APZ13-DOUBLE9 Fit and Go

Thanks to double-sided grid DOUBLE offers the choice of grid design even after the shower drain installation - you can choose between full stainless steel grid and grid for embedding tiles.

Two-sided grid DOUBLE









A variant of the wall APZ23-DOUBLE9 Fit and Go Wall

Recently we have added a version with a fixed vertical flange for placement to the wall.











\leftarrow

Adjustable drain height

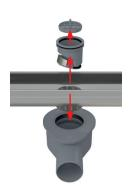
Individually adjustable anchor legs ensure trouble free installation, even when faced with significant unevenness of the underlying surface.



\leftarrow

Combined odour traps

The new combined odour traps for shower drain APZ13 protect against the penetration of odours from the sewer even after drying of the water in the trap.



\leftarrow

Cleanable odour trap


The water odour trap is fitted with a screen that catches hair and other debris. Moreover, the screen is easily removable for trap cleaning without the use of chemicals. Removal of the screen permits the use of standard tools for cleaning obstructed pipes.



\leftarrow


One piece construction with smooth finish

The body of shower drain ALCA is precisely rounded and surface finished using the latest technology designed, developed and built by ALCA engineers. Form, finish and design enhance the users overall shower experience.



Sloping inner gradient

We have introduced a gradient toward the outflow. This ensures maximum water flow rate and simplifies manual cleaning.



Rotatable trap


Horizontal rotary trap provides unlimited possibilities for drain pipe connection in all directions. In addition, you do not need any other add-on fittings during the installation.



Modular system

Introducing APZ13 Modular and APZ23 Modular Wall. The set consists of three basic components, which are the shower drain body, the odour trap and the grid. The shower drain body is made of one piece of stainless steel with in built gradient, and you can choose three lengths - 750, 850 and 950 mm. The odour trap is rotatable and we offer three height variants. The 105 mm main difference is in the construction height and the associated flow rate. The high odour trap with a flow rate 58 l/min is ideal for new buildings and wherever there is sufficient space. The low and extra-low profiles are determined for the places where it is needed to save space. You can choose from perforated grids or full grids, grids for embedding tiles and prismatic grids.







REAL LUXURY IS A POSSIBILITY OF CHOICE


What is the real innovation?
In principle it is something that will simplify the work and bring more comfort. We follow this motto exactly when developing the design and technology of our products.

We are pleased that thanks to this approach some of our products have already become bestsellers and we believe that the novel – shower drain Fit and Go – will join them.

This is for two reasons.

It is a comprehensive solution that includes everything you need, and as a plus leaves you the choice of the grid design until the last moment, to finish the appearance of your bathroom.









PLASTIC LINEAR SHOWER DRAIN

AFFORDABLE STYLE



Variants of plastic shower drains

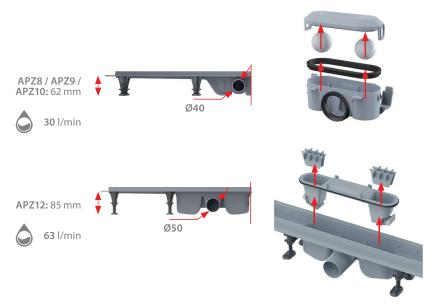
APZ8 Simple APZ9 Simple APZ10 Simple APZ12 Optimal

see p. 38-39

APZ12 Optimal + grid CUBE Shower drain with perforated grid of







EACH SPACE DESERVES A FUNCTIONAL SOLUTION



Plastic linear shower drains

They are made of highly durable plastic that resists frost and chemicals. All have a combined odour trap that protects against the penetration of odours from the sewer even after drying of the water in the trap or double compartment trap with high water flow rate (APZ12). For easy cleaning the trap can be completely disassembled up to the waste pipe.



Shower drains Simple APZ8, APZ9 and APZ10

The basic model of plastic shower drain series features low building height of 62 mm which is particularly suitable for reconstructions and other builds, where there is a problem with a lack of space in the floor.



Grid APZ8 Simple Grid APZ10 Simple



Grid APZ9 Simple



Shower drain APZ12 Optimal

Shower drain suitable as an economical solution to projects and other places where it is required to comply with different standards. It has a sloped inner gradient and a double compartment odour trap with a simple cleaning ability and flow rate upto 63 l/min. We guarantee you that your bathroom will not be flooded even if installing large format shower head with high water flow. We offer perforated grids, full grids or grids for embedding tiles or water-resistant wood, they are not included in the package.























PLASTIC LINEAR SHOWER DRAIN WITH A STAINLESS STEEL EDGE

HARMONIZED LOOK



Variants of plastic stainless steel edge

APZ18 Simple

Shower drain with a stainless steel edge and perforated grid

shower drains with

APZ18 Simple APZ22 Optimal APZ2022 Optimal

see p. 38-39





THE ECONOMIC VARIANT 2 IN 1 FOR THE PERFECT LOOK



Plastic linear shower drains with stainless steel edge

The optimal price quality ratio present an economical solution in segment of shower drains. The grid and the edge of plastic shower drain are made of high quality stainless steel. Other plastic parts of the shower drain and odour trap remain hidden in the floor.



Shower drain APZ18 Simple with stainless steel edge

Due to the low installation height of 62 mm Plastic shower drain APZ18 is particularly suitable for the reconstruction of residential buildings. They are made of highly durable plastic that resists frost and chemicals.



Grid APZ18 Simple





Shower drain APZ22 Optimal with stainless steel edge

Shower drain APZ22 is based on a standard drain APZ12 but it is complemented by a stainless steel edge. The plastic shower drain edge is completely covered by stainless steel. Shower drain APZ22 represents the best choice in plastic drains. It combines a perfect look, superior parameters and a wide selection of grids.





















STAINLESS STEEL FLOOR DRAIN

BEAUTY ENDURES



APV110
+ grid MPV013
Floor drain stainless steel extra-low with full

Variants of stainless steel floor drains

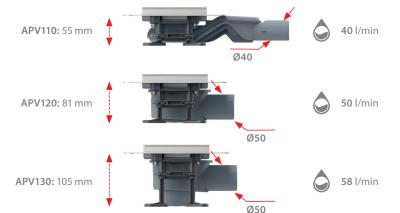
APV110 APV120

APV120 APV130

see p. 41











Pinnacle of floor drain design

This new model of indoor drainage system was created as an alternative to our classic stainless steel shower drains. It gives customers another interesting option of bathroom drainage, while maintaining superior technical features and exceptional modern design. For those who prefer floor drains, or who for various reasons can not use shower drains, then these stainless steel floor drains are a clear choice.



Luxury in stainless steel

ALCA stainless steel floor drains are designed and developed to meet the high demands of modern bathroom design. Visible components are produced by precision manufacturing techniques from a single piece of stainless steel, ensuring a clean finish with no imperfections. This design provides a compact unit suitable for all kinds of modern bathrooms. Stainless steel floor drains combine highly functional technical elements with clean design.



Alternative grid designs

You can choose from three types of grid for floor drains and simply influence their final appearance. The most popular option is the use of floor drain grid into which you can embed tiles and let the drain naturally blend with the bathroom floor. The second type is a full grid made of one solid piece of stainless steel, which in conjunction with the drain's body, has a very compact appearance. The third option is a perforated stainless steel grid, produced by precision water jet cutting ensuring a perfect fit into the body of the drain.



Three height options of odour traps

Three types of odour traps can cope with any variation in mounting height. The extra-low option of trap, with a height of 55 mm, permits use in areas with minimum floor height whilst maintaining requried water flow rate. All three types of traps are designed to be easily cleaned without chemicals and do not require complicated installation and maintenance.

SPECIFICATIONS OF SHOWER DRAINS ALCA

Low installation height

Low installation height:

from 55 mm for drains with an outlet pipe diameter of 40 mm (suitable for renovations). from 85 mm for drains with an outlet pipe diameter of 50 mm (suitable for new buildings).



25 Year Warranty

Material used: Stainless Steel DIN 1.4301.

Treatments of materials employed:

Pickling and passivation, electrochemical polishing.

Protection against dirt during installation:

The collar and trap are protected by foil, and the channel itself by a styrofoam insert.



High flow rate (up to 68 l/min)

Maximum water flow rate:

68 l/min for drains with an outlet pipe diameter of 50 mm. 44 l/min for drains with an outlet pipe diameter of 40 mm.

Two traps in one: The high flow rate achieved by the double compartment trap system.

Standard: EN 1253-1



Completely cleanable trap

Material: polypropylene

Construction: 2 outlet compartments, 2 removable inlet parts and 2 protective grid traps.

Cleanability: The protective grid trap will catch most of the dirt, but by removing it and the inlet part you can clean the drain all the way to the waste pipe.



Combined dry odour trap

Optional accessories for stainless steel shower drains

For areas such as recreation facilities, utility rooms and premises with seasonal use the problem associated with the possibility of drying out of the water trap can be eliminated by installation of a combined odour trap.

 P095 for stainless steel shower drains APZ1, APZ4, APZ5, APZ6, APZ15, APZ16, APZ11, APZ1001, APZ1004, APZ1006, APZ1016, ARZ1



If there is no water flow through the waste, the flaps remain closed and even when the water seal dries out they still prevent odours rising from the sewer.



In normal use the flaps open and close to allow the water to drain out.







Complete package includes all accessories

Complete package includes all accessories:

- Shower drain pre-assembled with a trap
- Installation set (bolts, plugs)
- Waterproofing tape
- Protective foil covering for the collar and inlet pipe, and protective insert for drainage channel




Tailor made solutions available

Length range: 300–2,200 mm for a single section. Lengths greater than 2,200 mm can be achieved by connecting sections as required.

Height variants: Different edge heights and depths of the drainage channel can be supplied on request.

Odour trap: Can be positioned wherever the customer wishes. Depending on the water flow, more than one trap can be used in a single drain.

Material: Standard stainless steel DIN 1.4301. For aggressive environments (swimming pools) stainless steel DIN 1.4404.



Maintenance

Grid maintenance

To maintain a perfect look, clean the system at least once a month. Do not use sharp objects or abrasives for cleaning as that can damage the surface of the grid.

Video tutorial on www.alcaplast.com





- 1 shower drain ALCA
- 2 odour trap
- 3 foundation slab
- 4 concrete screed
- 5 primer coat
- 6 waterproofing tape
- waterproofing material
- 8 adhesive
- **9** tiles

- 10 flexible filler
- 11 installation legs
- 12 grid ALCA

STAINLESS STEEL LINEAR SHOWER DRAINS

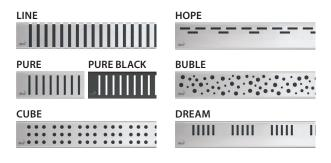
For perforated grids

APZ1, APZ101 Low, APZ1BLACK, APZ101BLACK Low

Shower drain with an edge for perforated grids (300, 550, 650, 750, 850, 950, 1050, 1150, 1450 mm) Atypical lengths upon request.







APZ1001, APZ1101 Low

Shower drain with an edge for perforated grids, straight outlet (300, 550, 650, 750, 850, 950, 1050, 1150, 1450 mm)
Atypical lengths upon request.





APZ2001

Shower drain with an edge for perforated grids, without odour trap (300, 550, 650, 750, 850, 950, 1050, 1150 mm)
Atypical lengths upon request.

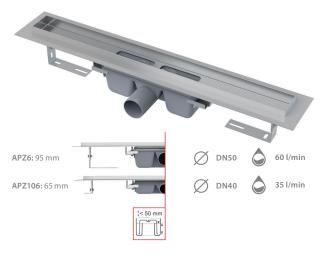




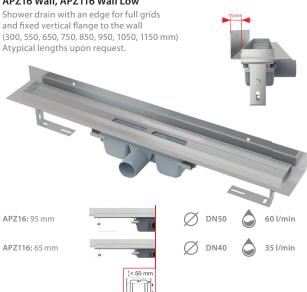
For full grids

APZ6 Professional, APZ106 Professional Low

Shower drain with an edge for full grids (300, 550, 650, 750, 850, 950, 1050, 1150 mm) Atypical lengths upon request.

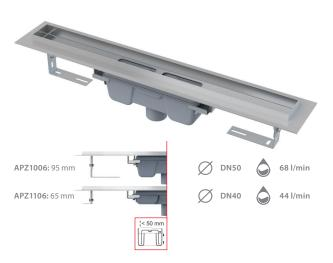


APZ16 Wall, APZ116 Wall Low




APZ1006 Professional, APZ1106 Professional Low

Shower drain with an edge for full grids, straight outlet (300, 550, 650, 750, 850, 950, 1050, 1150 mm) Atypical lengths upon request.



APZ1016 Wall, APZ1116 Wall Low







STAINLESS STEEL LINEAR SHOWER DRAINS

Stainless steel shower drains APZ13-DOUBLE9 Fit and Go, APZ23-DOUBLE9 Fit and Go Wall







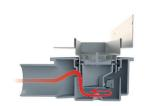


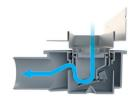
Package content

- shower drain to wall
- two-sided grid DOUBLE (full grid or grid for embedding tiles) waterproofing tape in the length of the drain odour trap APZ-59

- combinated odour trap SMART
- anchoring kit (screws, dowels)
- installation legs
- dismantling hook











Only in set Fit and Go




50 l/min






Stainless steel shower drains APZ13 Modular, APZ23 Modular Wall

Configuration of shower drain APZ13 Modular, APZ23 Modular Wall











APZ-S6 Extra-low trap DN40 and set of adjustable legs



APZ-S9


Low trap DN50 and set of adjustable legs



APZ-S12

Trap DN50 and set of adjustable legs





PLASTIC LINEAR SHOWER DRAINS

For perforated grids

APZ8 Simple, APZ9 Simple, APZ10 Simple

Shower drain with an edge for perforated grids (550, 650, 750, 850, 950 mm)






Package content

- linear shower drain
- grid
- waterproofing tape at the length of the linear drain
- combined odour trap SMART
- anchoring kit (screws, dowels)
- installation legs
- dismantling hook







Grid is included in the packaging

APZ9 Simple



Grid is included in the packaging

For perforated grids





Package content

- linear shower drain
- grid
- waterproofing tape at the length of the linear draincombined odour trap SMART
- anchoring kit (screws, dowels)
- installation legs
- dismantling hook









 $Grid\ is\ included\ in\ the\ packaging$



For perforated grids, full grids or embedding tiles

APZ12 Optimal

Shower drain with an edge for perforated grids or tile embedding (750, 850, 950, 1050 mm) $\,$



APZ2012 Optimal

Shower drain with an edge for perforated grids or tile embedding, without odour trap (550, 650, 750, 850 mm)




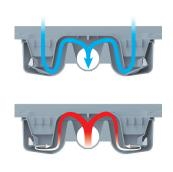
APZ22 Optimal



APZ2022 Optimal








STAINLESS STEEL LINEAR SHOWER DRAINS

Waste system in wall

APZ5 Spa

Waste system for installation in walls (650, 750, 850, 950, 1050 mm)





ALCA LIGHT

APZ5 Spa backlight

Length varieties of backlighting for APZ5 Spa shower drains


Lighting colour	Length of the drain (mm)	650	750	850	950	1 050
White		AEZ 120-650	AEZ 120-750	AEZ 120-850	AEZ 120-950	AEZ 120-1050
Blue	Code of backlighting =	AEZ 121-650	AEZ 121-750	AEZ 121-850	AEZ 121-950	AEZ 121-1050
Green	in the length	AEZ 122-650	AEZ 122-750	AEZ 122-850	AEZ 122-950	AEZ 122-1050
Red	of the drain	AEZ 123-650	AEZ 123-750	AEZ 123-850	AEZ 123-950	AEZ 123-1050
Rainbow		AEZ 124-650	AEZ 124-750	AEZ 124-850	AEZ 124-950	AEZ 124-1050

Source for backlighting APZ5 Spa – AEZ 320, AEZ 311, AEZ 310

Antivandal

APZ11 Antivandal, APZ111 Antivandal Low

Shower drain Antivandal with grid (300, 550, 650, 750, 850, 950, 1050, 1150 mm)




BUBLE

Grid is included in the packaging

APZ1011 Antivandal, APZ1111 Antivandal Low

Shower drain Antivandal with grid, straight outlet (300, 550, 650, 750, 850, 950, 1050, 1150 mm)

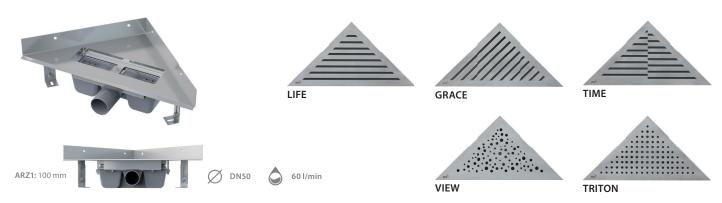




Stainless steel corner shower drain

ARZ1

Corner shower drain without an edge for perforated grids



Stainless steel floor drains

APV110

Floor drain stainless steel extra-low $130 \times 130 \, \text{mm}$ side outlet, without grid, wet odour trap













APV120

Floor drain stainless steel low 130×130 mm side outlet, without grid, wet odour trap



APV120: 81 mm









APV130

Floor drain stainless steel 130×130 mm side outlet, without grid, wet odour trap








58 l/min

MPV011












Stainless steel strip for sloped floors in showers

Code	Flange height	Length (mm)	Type	Version
APZ 901M/1000	12	1000	left	matt
APZ 902M/1000	12	1000	right	matt
APZ 903M/1000	14	1000	left	matt
APZ 904M/1000	14	1000	right	matt
APZ 901M/1200	12	1200	left	matt
APZ 902M/1200	12	1200	right	matt
APZ 903M/1200	14	1200	left	matt
APZ 904M/1200	14	1200	right	matt
APZ 905M/1000	12	1000	double-sided	matt
APZ 905M/1200	12	1200	double-sided	matt
APZ 906M/1000	14	1000	double-sided	matt
APZ 906M/1200	14	1200	double-sided	matt









Company foundation

Czech family business which was founded in 1998. At that time, we produced only two products – fill and flushing valve. The current wide range of Alcaplast products has become the best selling in their field in many countries all over the world.



Czech 100 Best Companies

For the third consecutive year Alcaplast defended its position among the hundred most successful Czech companies. In 2019 finished an excellent 36th place.



Czech product from Czech engineers

Quality, technical solutions, innovation, design – these are the primary characteristics of Alcaplast products. The high level of professionalism and skill of our Czech technicians is based on the historical tradition of Czech industry, which is over 100 years old, and renowned worldwide for its top quality products that are modern and extremely reliable.

ALCA - a premium brand

Premium brand ALCA represents a number of design products thoroughly elaborated with high utility value with Alcaplast being the creator of new trends in sanitary technology. Our cooperation with leading Czech designers in creating new product lines has won us several prestigious awards.



Flush plates NIGHT LIGHT and FLAT – world design

Alcaplast is a trendsetter in the world of design. This is confirmed by two awards, which the company received in recent years. Prestigious iF Design Award 2018 recognized the novelty – touch-free flush plate NIGHT LIGHT – the winner in the Product category of the Bathrooms section. Their predecessor, the collection of flush plates FLAT, was acknowledged by the jury at the Red Dot Award product design competition in 2014.



Alcaplast Academy

The Alcaplast Academy was established in 2009. The training center was introduced to support education of Alcaplast customers based on the presentation and direct professional training associated with our products. Alcaplast Academy was ranked second in the category of training centers in "Business Project 2010". Over 3,000 professionals pass through our training every year. They are a guarantee of professional installation and technical support in the market.









Alcaplast International

Branches:

- Slovakia
 Hungary
 Poland
 Romania
 Russia
 Ukraine
 Belarus
 Georgia
- We design our products so that they can simplify life across many countries. They are universal and they meet demanding international standards. Alcaplast distribution warehouses and sales teams in countries outside of the Czech Republic provide flexible communication and service to our customers.

EY Entrepreneur of the Year 2018

Succeeding in such a competitive environment is not easy. The founders of Alcaplast company won the competition, where more than 100 entrepreneurs competed for victory.

"We feel pride, humility and very much appreciate the award. We were in a great company among amazing and inspiring people. It is good that there is competition, which has the same criteria in all the countries, expands awareness of our business story and motivates future businessmen and businesswomen."

Radka Prokopová and František Fabičovic husband and wife and Alcaplast company founders



2018 Award Winner

WE LOVE ELEGANT DESIGN
AND INNOVATIONS.
TRADITION IS IN OUR BLOOD
AND WE INSIST ON QUALITY.
ALL THIS CREATES ALCAPLAST.

SHOWER DRAINS.



CZECH REPUBLIC

Alca plast, s. r. o.

Bratislavská 2846, 690 02 Břeclav tel.: +420 519 821 117 – Sales Dept CZ tel.: +420 519 821 041 – Export Dept

fax: +420 519 821 083

 $e\hbox{-}mail: al caplast @alcaplast.com$

www.alcaplast.com

The Alcaplast team of specialists is always on hand to help with design, installation and quote project prices.

Czech product ISO 9001:2015

Edition 1/2020 EN, © Alca plast, s.r.o. Changes in dimensions and design reserved.









EN 55014-1, EN 55014-2, EN 61000-6, EN 61000-4 2011/65/EU including amendments EN 1253-1, 2014/30/EU including amendments