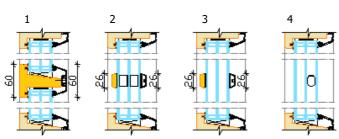
Hulja, Kadrina vald, 45203 Lääne-Virumaa, Estonia Tel: +372 329 5650 Fax: +372 329 5651 info@arugrupp.ee

www.arujoinery.com

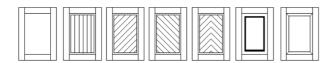
## **AruAL BD S-78 Nordwin Modern EX**

## Outwards openig Scandinavian type wooden-aluminium balcony door

- Made to Measure Sizes
- Frame 115x54 mm + aluminium cover
- Sash profile thickness 78 mm
- Gasket around the frame
- Timber selection:
  - frame from fingerjointed, knotted or selected laminated pine timber;
  - threshold from oak timber;
  - door leaf from laminated pine or oak timber
- Timber finishing with waterbased paint or stain. Paint according to RAL colour chart, stain according to manufacturer's samples.
- Aluminium finishing: RAL aluminium colour card
- Triple glazing, thickness 44 mm
- Glazing with glazing beads outside, fastened with hidden nails. Sealed with internal and external gasket
- Glazing bar options:
  - 1. penetrating bars
  - glued on both sides of the glass+slats inside the glazing (Norwegian style)
  - 3. glued on both sides of the glass (Georgian style)
  - 4. decorative bars inside the glazing



- Crossbars 115 mm
- Panels:
  - outside: flush aliminium panel
  - inside:
    - flush insulated panel
    - insulated profile panel (vertical/diagonal/herringbone)
    - raised/moulded panel
    - timber panel



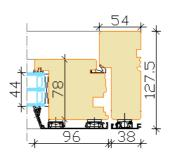
- 2D adjustable hinges
- Standard locking mechanism: multi point espagnolette (braking system from handle) + handle only inside
- Extras:

jamb extensions, grooves for jamb extension; special glasses (toughened, laminated, sun protection, self cleaning, pattern etc), various glass spacers key lockable handles, design handles, both side handles

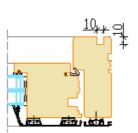
Combinations with fixed parts



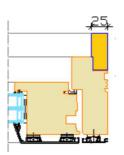




Standard jamb



Jamb with Groove



Jamb with extension

## OPENINGS Views from outside





Single door minimum-maximum Width 835...1175 mm Height 1830...2400 mm,

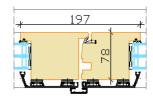
Door leaf weight max 70 kg



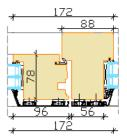
LEFT RIGHT active

Duoble door
Active part
minimum-maximum
Width 790...1130 mm
Height 1941...2400 mm,
Door leaf weight max 70 kg
Passive part
minimum-maximum
Width 200 1120 max

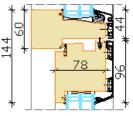
minimum-maximum Width 390...1130 mm Height 1941...2400 mm, Door leaf weight max 70 kg



Middle part of double door



Mullion



Transom

TL 047 en 2017/3